# UniCredit Bank Czech Republic and Slovakia, a.s.

## Cover Pool Information – as of 31/03/2020

Version March 2020

updated quarterly

Prague



UCBCS's Cover Pool Features

#### AMENDMENT OF CZECH LEGAL FRAMEWORK

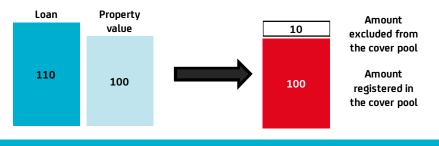
From 4 January 2019 an amendment to the Act No. 190/2004 Coll., Bonds Act, came into effect and brought new regulation to the covered bonds issued after such date.

#### ASSETS

- Retail residential mortgage loans secured by properties located in the Czech Republic and Slovakia, and commercial loans secured by properties located in the Czech Republic
- However, the Slovak loan portfolio consists of an additional volume of loans secured by residential properties, which do not qualify for the Slovak regulatory Cover Pool but the Czech legislation recognizes them as eligible. These loans have been also registered to the UCBCS's Cover Pool on the ongoing basis since June 2015

#### LTV

UCBCS registers only loan amounts with up to 100% LTV in the Cover Pool, whereas the legal requirement only prescribes to comply with a portfolio with a LTV limit of 70%



#### **Credit Quality**

Mortgage Loans, where debtors are past due for more than 90 days, are excluded from the Cover Pool



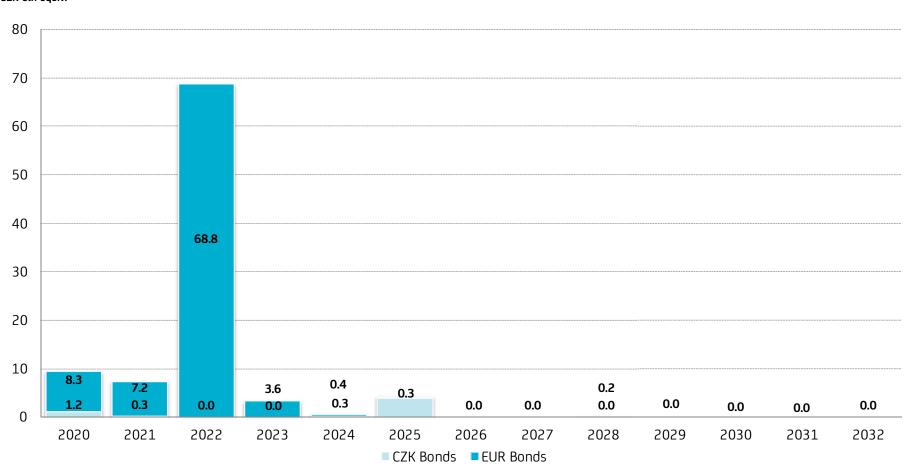
## **Cover Pool** UCBCS's Cover Pool Features

| Cover Pool Overview                                       |                            |  |  |
|---|----------------------------|--|--|
| Total value of the Cover Pool as of 31 March 2020:        | CZK 127,450 mln eq.        |  |  |
| o/w in retail residential loans secured by CZ properties: | CZK 49,966 mln eq. (39.2%) |  |  |
| o/w in retail residential loans secured by SK properties: | CZK 32,926 mln eq. (25.8%) |  |  |
| o/w in commercial loans secured by CZ properties:         | CZK 44,558 mln eq. (35.0%) |  |  |
| o/w denominated in CZK:                                   | CZK 69,938 mln (54.9%)     |  |  |
| o/w denominated in EUR:                                   | CZK 57,512 mln eq. (45.1%) |  |  |

| Covered Bonds Overview  |   |  |
|---|---|--|
| Total value of the outstanding Covered Bonds as of 31 March 2020: | CZK 94,702 mln eq.                      |  |
| o/w denominated in CZK:   | CZK 6,006 mln (6.3%)                    |  |
| o/w denominated in EUR:   | CZK 88,695 mln eq. (93.7%)              |  |
| Current Overcollateralization:                                    | 34.58%                                  |  |
| Rating (as of date of this report):                               | Aa2 (Moody's), assigned on 5th Dec 2019 |  |

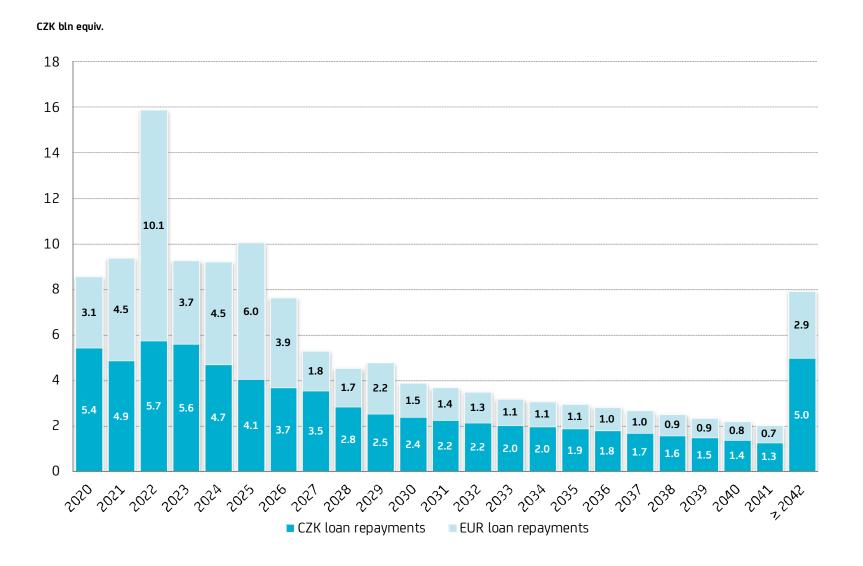


#### **Cover Pool** UCBCS's Covered Bonds Maturity Profile

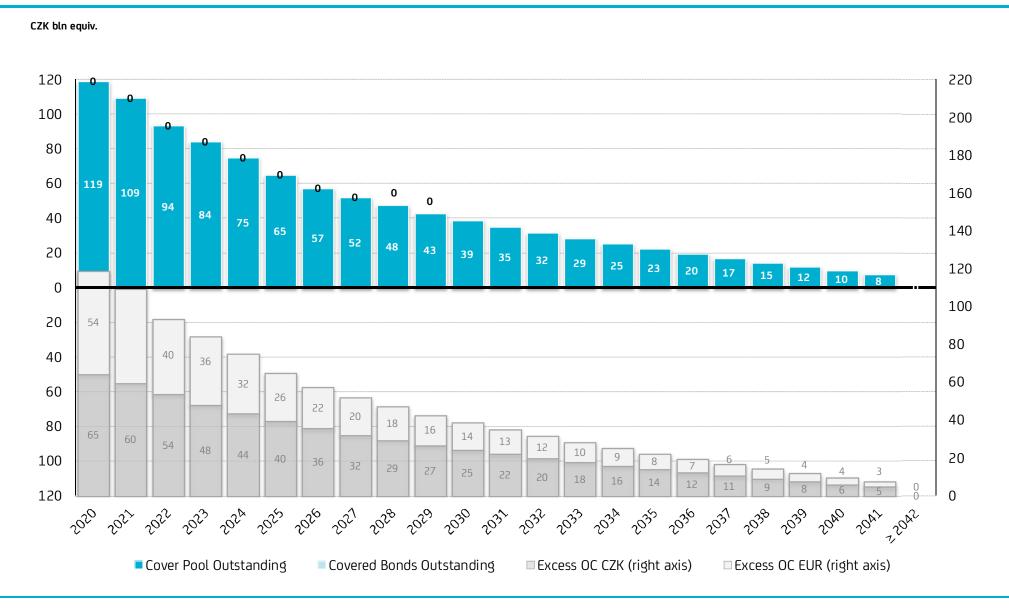




#### **Cover Pool** UCBCS's Cover Pool Maturity Profile

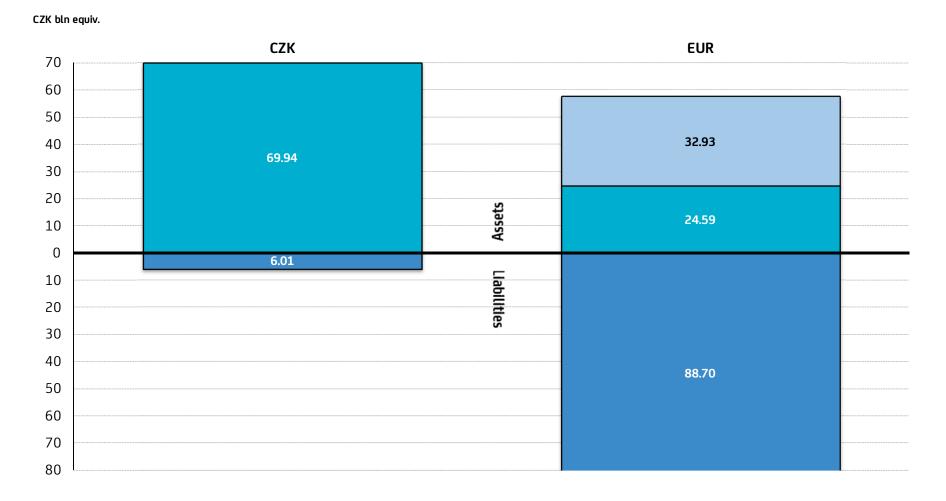


#### **Cover Pool** UCBCS's Cover Pool & Covered Bonds Outstanding





## **Cover Pool** UCBCS's Cover Pool & Covered Bonds - Currency Breakdown



■ CZ Loans ■ SK Loans ■ Covered Bonds

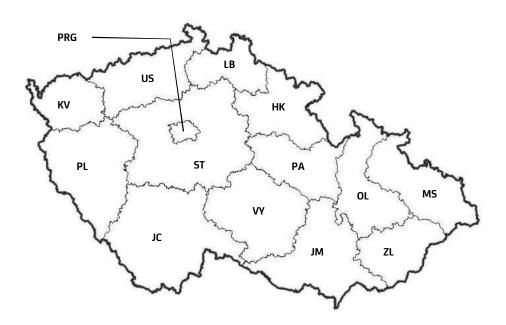




#### UCBCS's Cover Pool Features - CZ Retail Residential Portfolio

| Residential Portfolio - Czech Republic                |                |  |
|---|----------------|--|
| Total Loan Balance (in CZK)                           | 49,965,910,936 |  |
| Average Loan Balance (in CZK)                         | 1,347,480      |  |
| Total Number of Loans                                 | 37,081         |  |
| Total Number of Debtors                               | 33,363         |  |
| Total Number of Properties                            | 39,448         |  |
| Weighted Average Seasoning (in years)                 | 4,6            |  |
| Contracted Weighted Average Remaining Term (in years) | 20,1           |  |
| Weighted Average LTV                                  | 66%            |  |
| Stake of Fixed Interest Rate Loans                    | 97%            |  |
| Stake of 10 Biggest Loans                             | 1%             |  |
| Stake of Bullet Loans                                 | 0%             |  |

| Regional Distribution - Czech Republic |   |       |
|--|---|-------|
| PRG                                    | Prague-East & Prague-West                         | 21,9% |
| ML                                     | Jihomoravský kraj                                 | 15,2% |
| PA                                     | Pardubický kraj                                   | 3,6%  |
| MS                                     | Moravskoslezský kraj                              | 7,1%  |
| ST                                     | Středočeský kraj excl. Prague -East & Prague-West | 18,6% |
| VY                                     | Kraj Vysočina                                     | 3,3%  |
| OL                                     | Olomoucký kraj                                    | 5,3%  |
| PL                                     | Plzeňský kraj                                     | 3,6%  |
| ΗK                                     | Královéhradecký kraj                              | 4,1%  |
| JC                                     | Jihočeský kraj                                    | 4,2%  |
| LB                                     | Liberecký kraj                                    | 3,3%  |
| US                                     | Ústecký kraj                                      | 4,3%  |
| ZL                                     | Zlínský kraj                                      | 4,3%  |
| КV                                     | Karlovarský kraj                                  | 1,3%  |



Source: UniCredit Bank Czech Republic and Slovakia, a.s.

8 Data as of March 31, 2020 FX CZK/EUR = 27,325

#### UCBCS's Cover Pool Features - SK Retail Residential Portfolio

| Residential Portfolio - Slovakia                      |                |
|---|----------------|
| Total Loan Balance (in CZK)                           | 32,926,224,828 |
| Average Loan Balance (in CZK)                         | 1,115,878      |
| Total Number of Loans                                 | 29,507         |
| Total Number of Debtors                               | 23,949         |
| Total Number of Properties                            | 30,841         |
| Weighted Average Seasoning (in years)                 | 4,3            |
| Contracted Weighted Average Remaining Term (in years) | 21,4           |
| Weighted Average LTV                                  | 73%            |
| Stake of Fixed Interest Rate Loans                    | 95%            |
| Stake of 10 Biggest Loans                             | 0%             |
| Stake of Bullet Loans                                 | 0%             |

| Regional Distribution - Slovakia |                      |       |
|----------------------------------|----------------------|-------|
| BB                               | Banskobystrický kraj | 7,3%  |
| BA                               | Bratislavský kraj    | 33,5% |
| KE                               | Košický kraj         | 8,8%  |
| NR                               | Nitriansky kraj      | 9,9%  |
| PO                               | Prešovský kraj       | 6,9%  |
| ΤN                               | Trenčiansky kraj     | 7,0%  |
| TT                               | Trnavský kraj        | 15,8% |
| ZA                               | Žilinský kraj        | 10,8% |

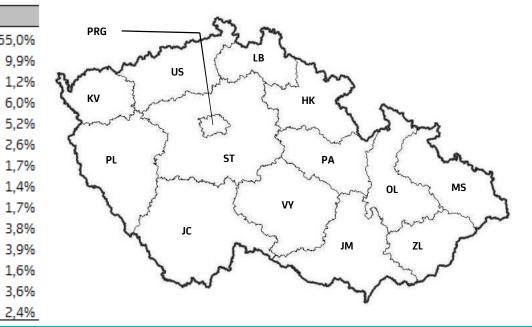




#### UCBCS's Cover Pool Features - CZ Commercial Portfolio

| Commercial Portfolio - Czech Republic                  |                |
|--|----------------|
| Total Loan Balance (in CZK):                           | 44,557,984,136 |
| Average Loan Balance (in CZK):                         | 38,445,198     |
| Total Number of Loans:                                 | 1,159          |
| Total Number of Debtors:                               | 924            |
| Total Number of Properties:                            | 943            |
| Weighted Average Seasoning (in years):                 | 6,0            |
| Contracted Weighted Average Remaining Term (in years): | 4,8            |
| Weighted Average LTV:                                  | 73%            |
| Stake of Fixed Interest Rate Loans:                    | 29%            |
| Stake of 10 Biggest Loans:                             | 33%            |
| Stake of Bullet Loans:                                 | 11%            |

Regional Distribution - Czech Republic PRG Prague-East & Prague-West 55,0% Jihomoravský kraj JM Pardubický kraj PA Moravskoslezský kraj MS Středočeský kraj excl. Prague -East & Prague-West ST Kraj Vysočina VY Olomoucký kraj OL Plzeňský kraj PL HK Královéhradecký kraj JC Jihočeský kraj Liberecký kraj LB Ústecký kraj US Zlínský kraj ΖL KV Karlovarský kraj



Source: UniCredit Bank Czech Republic and Slovakia, a.s. Data as of March 31, 2020

10 FX CZK/EUR = 27,325



#### Disclaimer

This presentation is just informative and it does not represent individual investment advice or investment recommendation considering individual situation of an investor, mainly in terms of his specific knowledge and experience in the area of investment, or even his financial situation, investment objectives or his risk tolerance. This presentation cannot be considered as contract proposal.

The information in this presentation is based on carefully selected sources believed to be reliable. However, we do not make any representation as to its accuracy or completeness. We specifically disclaim any liability for any loss, claim or damage suffered by you or any third party resulting directly or indirectly from any use of or reliance on the information provided without limitation.

