UniCredit Bank Czech Republic and Slovakia, a.s.

Cover Pool Information – as of 28/06/2019

Version June 2019 updated quarterly

Prague



UCBCS's Cover Pool Features

AMENDMENT OF CZECH LEGAL FRAMEWORK

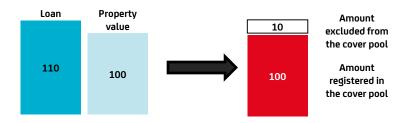
■ From 4 January 2019 an amendment to the Act No. 190/2004 Coll., Bonds Act, came into effect and brought new regulation to the covered bonds issued after such date. Since UCBCS has not issued any covered bonds in first half-year of 2019, such amendment is not applicable to the covered bonds issued by UCB CS so far.

ASSETS

- Retail residential mortgage loans secured by properties located in the Czech Republic and Slovakia, and commercial loans secured by properties located in the Czech Republic
- However, the Slovak loan portfolio consists of an additional volume of loans secured by residential properties, which do not qualify for the Slovak regulatory Cover Pool but the Czech legislation recognizes them as eligible. These loans have been also registered to the UCBCS's Cover Pool on the ongoing basis since June 2015

LTV

■ UCBCS registers only loan amounts with up to 100% LTV in the Cover Pool, whereas the legal requirement only prescribes to comply with a portfolio with a LTV limit of 70%



Credit Quality

■ Mortgage Loans, where debtors are past due for more than 90 days, are excluded from the Cover Pool



UCBCS's Cover Pool Features

Cover Pool Overview

■ Total value of the Cover Pool as of 28 June 2019: CZK 115,562 mln eq.

■ o/w in retail residential loans secured by CZ properties: CZK 46,854 mln eq. (40.5%)

■ o/w in retail residential loans secured by SK properties: CZK 32,030 mln eq. (27.7%)

■ o/w in commercial loans secured by CZ properties: CZK 36,678 mln eq. (31.7%)

■ o/w denominated in CZK: CZK 64,884 mln (56.1%)

■ o/w denominated in EUR: CZK 50,677 mln eq. (43.9%)

Covered Bonds Overview

■ Total value of the outstanding Covered Bonds as of 28 June 2019 : CZK 42,797 mln eq.

■ o/w denominated in CZK: CZK 6,531 mln (15.3%)

■ o/w denominated in EUR: CZK 36,266 mln eq. (84.7%)

■ Current Overcollateralization: 70.03%

■ Current rating: Aa3 (Moody's), assigned 5th Aug 2015



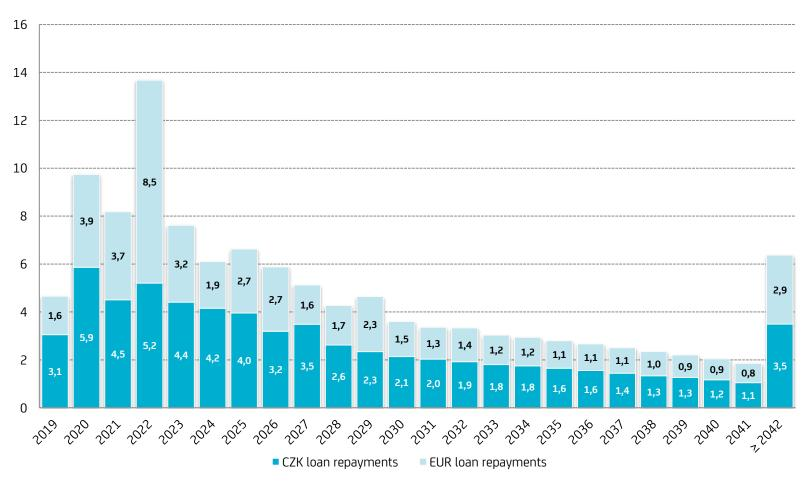
UCBCS's Covered Bonds Maturity Profile

CZK bln equiv. 30 25 20 15 26,9 10 7,8 0,3 0,9 0,2 0,0 0,0 0,0 1,4 1,2 0,0 0,0 2019 2020 2021 2022 2023 2024 2025 2026 2027 2028 2029 2030 2031 ■ CZK Bonds ■ EUR Bonds



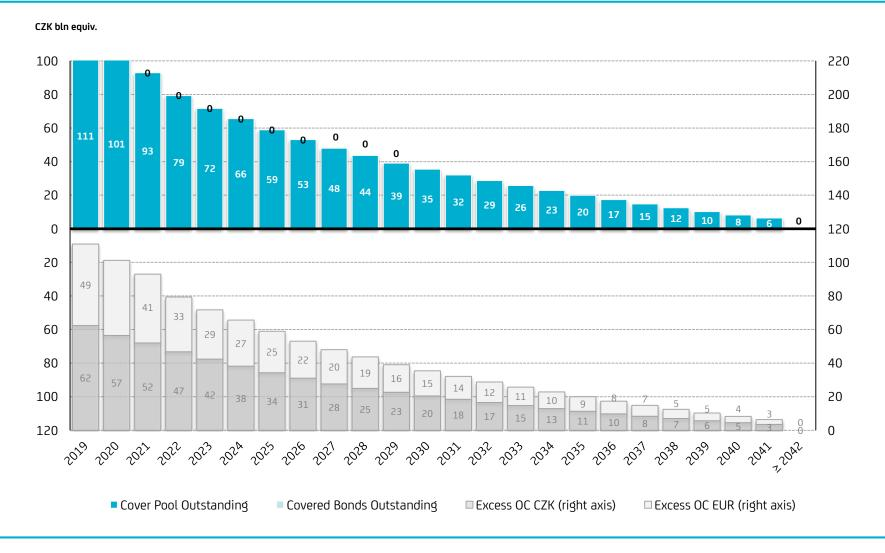
UCBCS's Cover Pool Maturity Profile







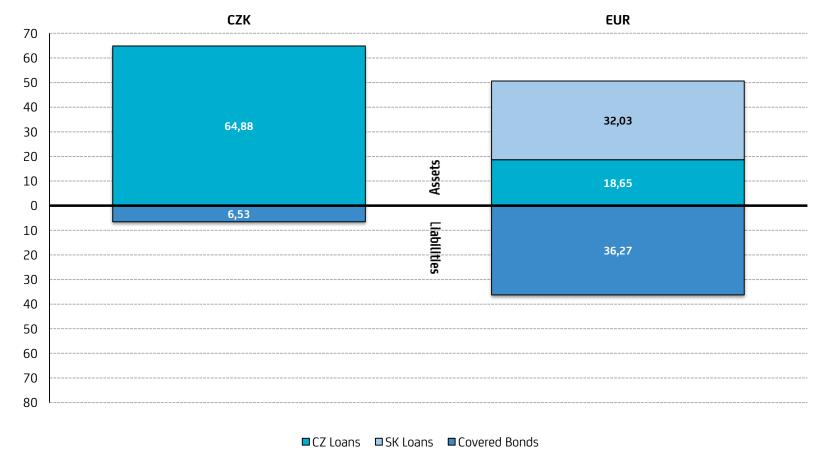
UCBCS's Cover Pool & Covered Bonds Outstanding





UCBCS's Cover Pool & Covered Bonds - Currency Breakdown



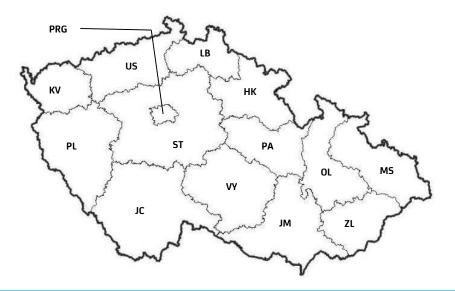




UCBCS's Cover Pool Features - CZ Retail Residential Portfolio

Residential Portfolio - Czech Republic	
Total Loan Balance (in CZK)	46853570086,006
Average Loan Balance (in CZK)	1320265,162
Total Number of Loans	35488,0
Total Number of Debtors	31878,0
Total Number of Properties	37717,0
Weighted Average Seasoning (in years)	4,5
Contracted Weighted Average Remaining Term (in years)	20,0
Weighted Average LTV	67%
Stake of Fixed Interest Rate Loans	96%
Stake of 10 Biggest Loans	1%
Stake of Bullet Loans	0%

	Regional Distribution - Czech Republic	
PRG	Prague-East & Prague-West	22,1%
JM	Jihomoravský kraj	15,0%
PA	Pardubický kraj	3,5%
MS	Moravskoslezský kraj	7,4%
ST	Středočeský kraj excl. Prague -East & Prague-West	18,4%
VY	Kraj Vysočina	3,2%
OL	Olomoucký kraj	5,3%
PL	Plzeňský kraj	3,6%
HK	Královéhradecký kraj	4,2%
JC	Jihočeský kraj	4,1%
LB	Liberecký kraj	3,4%
US	Ústecký kraj	4,3%
ZL	Zlínský kraj	4,2%
KV	Karlovarský kraj	1,2%

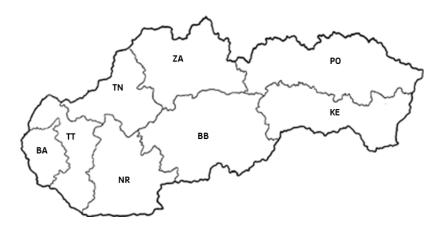




UCBCS's Cover Pool Features - SK Retail Residential Portfolio

Residential Portfolio - Slovakia	
Total Loan Balance (in CZK)	32,030,148,571
Average Loan Balance (in CZK)	1,033,064
Total Number of Loans	31,005
Total Number of Debtors	24,869
Total Number of Properties	32,410
Weighted Average Seasoning (in years)	4,0
Contracted Weighted Average Remaining Term (in years)	21,6
Weighted Average LTV	74%
Stake of Fixed Interest Rate Loans	94%
Stake of 10 Biggest Loans	0%
Stake of Bullet Loans	0%

	Regional Distribution - Slovakia	
ВВ	Banskobystrický kraj	7,2%
BA	Bratislavský kraj	30,4%
KE	Košický kraj	8,8%
NR	Nitriansky kraj	10,4%
PO	Prešovský kraj	6,7%
TN	Trenčiansky kraj	7,1%
TT	Trnavský kraj	18,8%
ZA	Žilinský kraj	10,6%

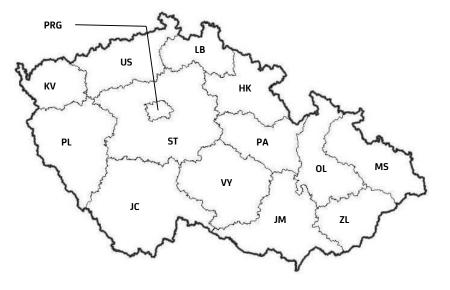




UCBCS's Cover Pool Features - CZ Commercial Portfolio

Commercial Portfolio - Czech Republic	
Total Loan Balance (in CZK):	36,677,901,774
Average Loan Balance (in CZK):	33,434,733
Total Number of Loans:	1,097
Total Number of Debtors:	879
Total Number of Properties:	922
Weighted Average Seasoning (in years):	5,4
Contracted Weighted Average Remaining Term (in years):	5,2
Weighted Average LTV:	73%
Stake of Fixed Interest Rate Loans:	30%
Stake of 10 Biggest Loans:	35%
Stake of Bullet Loans:	11%

Regional Distribution - Czech Republic		
PRG	Prague-East & Prague-West	47,9%
JM	Jihomoravský kraj	9,3%
PA	Pardubický kraj	1,5%
MS	Moravskoslezský kraj	7,3%
ST	Středočeský kraj excl. Prague -East & Prague-West	6,9%
VY	Kraj Vysočina	2,8%
OL	Olomoucký kraj	1,9%
PL	Plzeňský kraj	2,0%
HK	Královéhradecký kraj	2,0%
JC	Jihočeský kraj	3,9%
LB	Liberecký kraj	5,1%
US	Ústecký kraj	2,3%
ZL	Zlínský kraj	4,3%
KV	Karlovarský kraj	2,9%





Disclaimer

The information in this presentation is based on carefully selected sources believed to be reliable. However, we do not make any representation as to its accuracy or completeness. Any opinions herein reflect our judgment at the date hereof and are subject to change without notice. Any investments presented in this presentation may be unsuitable for the investor depending on his or her specific investment objectives and financial position. Any reports provided herein are provided for general information purposes only and cannot substitute the obtaining of independent financial advice. Private investors should obtain the advice of their banker/broker about any investments concerned prior to making them. Nothing in this publication is intended to create contractual obligations.

We specifically disclaim any liability for any loss, claim or damage suffered by you or any third party resulting directly or indirectly from any use of or reliance on the information provided without limitation. We may have an existing position in instruments or currencies stated herein and may also provide banking or other advisory services to issuers.

Without prejudice to the above, this presentation is not a prospectus for the purposes of EU Directive 2003/71/EC (such Directive, as amended, together with any applicable implementing measures in the relevant home member state under such Directive, the "Prospectus Directive"). This presentation is made available to you on the basis, and by obtaining access to this presentation you will be deemed to have represented, that you are a "qualified investor" within the meaning of Article 2(1)(e) of the Prospectus Directive ("Qualified Investor") or any relevant implementing legislation of a European Economic Area ("EEA") member state which has implemented the Prospectus Directive, or that your access to this presentation is obtained in other circumstances which do not require the production of a prospectus under Article 3 of the Prospectus Directive or any relevant implementing legislation of an EEA member state which has implemented the Prospectus Directive the production of a prospectus under Article 3 of the Prospectus Directive or any relevant implementing legislation of an EEA member state which has implemented the Prospectus Directive.

Equally, this information is not for distribution or forwarding directly or indirectly in or into the United States, United Kingdom, Italy, Canada, Japan, Australia or South Africa or to any other jurisdiction where distribution or forwarding would be prohibited by applicable law. It is not intended for distribution into any jurisdiction where such distribution is restricted by law or regulation and recipients into whose possession this document comes should inform themselves about, and observe any such restrictions.

Any forward-looking statements contained herein are based on historical hypothetical performance under specified conditions. Any opinion, plan, forecast, or other statement of a forward-looking nature reflects our judgment based on information available at the time of the preparation of this document and are subject to change without notice. These forward-looking statements are subject to certain risks and uncertainties that could cause the actual results to differ materially from those stated or implied. Any forward or future performance figures shown are based on past performance, and are not a reliable indicator for future performance and should not be used as such in any circumstance.

This information is confidential and may not be passed on or reproduced in whole or part under any circumstances without express written consent. UniCredit Bank Czech Republic and Slovakia, a.s. is registered in the Czech Republic and is authorised and regulated by the Czech National Bank.

